

T-FLEX Analysis Finite Element Simulation



Finite Element Simulation



T-FLEX Analysis offers a wide spectrum of powerful tools to help engineers to perform virtual testing and analysis for predicting the physical behavior under various loading conditions.

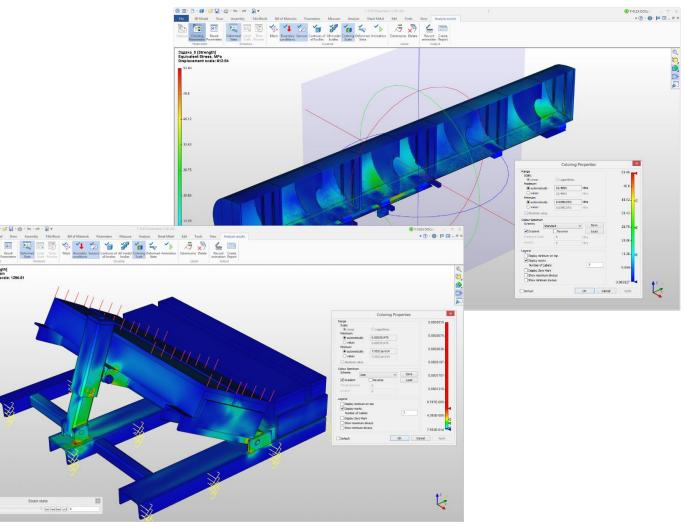
T-FLEX Analysis shows how a model will perform under real-world conditions before it is built.

T-FLEX Analysis provides easy-to-use yet powerful design analysis tools for designers and engineers that help them improve design quality, avoid field failures, reduce material costs, and shorten time-to-market.



Finite Element Simulation


- T-FLEX Analysis provides:
- ✓ Static Analysis
- ✓ Buckling Analysis
- ✓ Fatigue Analysis
- ✓ Frequency Analysis
- ✓ Forced Oscillation Analysis
- ✓ Mode Superposition Analysis
- ✓ Transitional Process Analysis
- ✓ Thermal Analysis





Static Analysis

Analysis of structures with loads constant in time



Main results of static analysis:

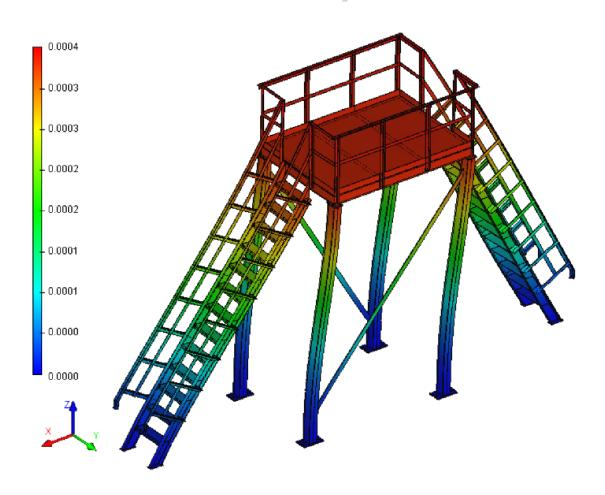
- ✓ Safety factor
- ✓ Equivalent stresses
- ✓ Displacements

✓ Strain



Buckling Analysis

Calculation of buckling and critical load



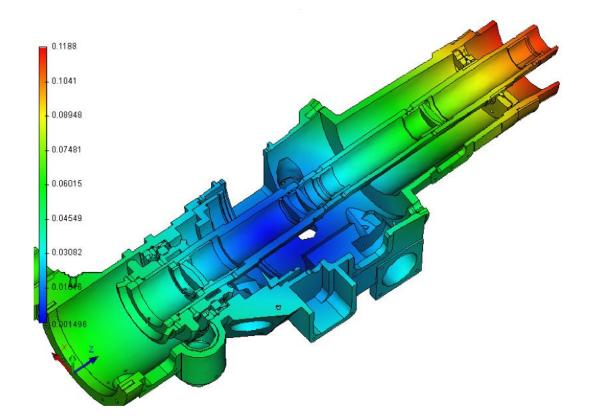
Main results of buckling analysis

 Relative displacement: module and components X,Y,Z



Analysis of Thermoelasticity

Applying thermal extension in studies

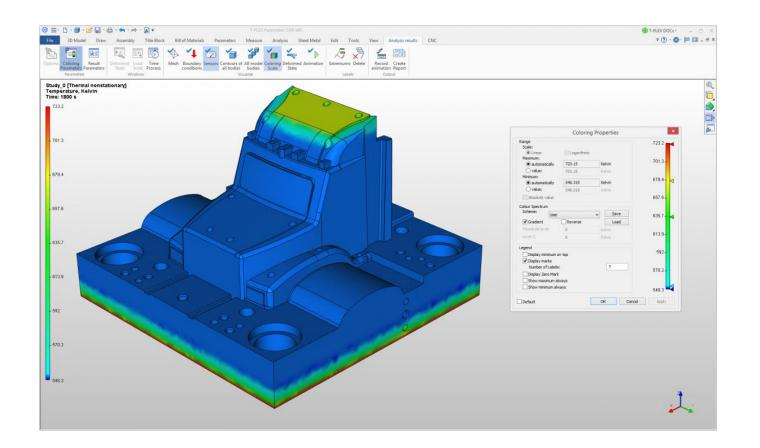


- ✓ Simple calculation based on constant temperatures.
- Preliminary calculation of thermal fields and connection to other types of studies – static analysis, buckling, and others.



Thermal Analysis

Calculation of thermal fields, gradients and flows



Main results of thermal analysis:

✓ Temperature

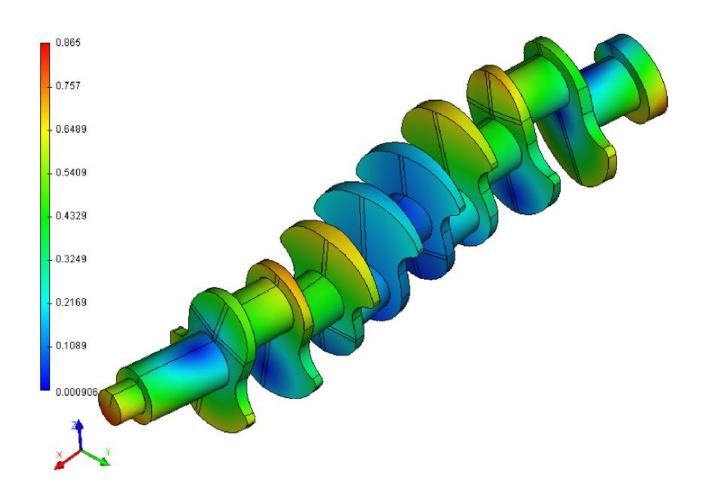
 Temperature gradient, module and components

 Heat flux, module and components



Frequency Analysis

Calculation of natural mode shapes and frequencies



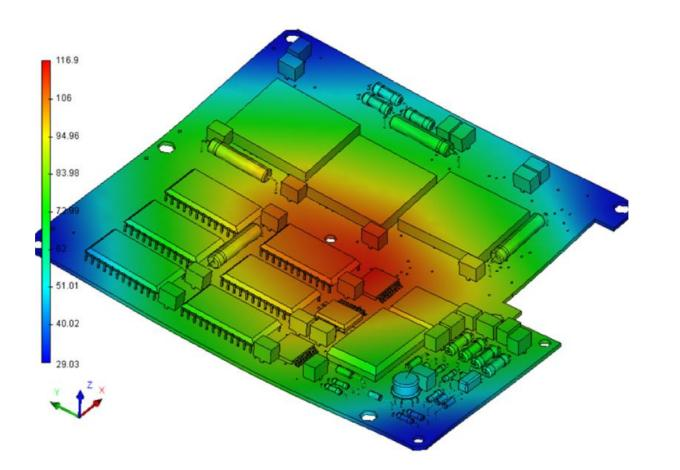
Main results of frequency analysis:

- Relative displacements, module and components
- ✓ Values of the natural frequencies



Forced Oscillation Analysis

Calculation of vibration and resonance overload




Main results of analysis:

- Amplitudes of displacements, module and components X, Y, Z.
- ✓ Phases, module and components
- ✓ Vibroacceleration, module and components.
- Vibrooverload, module and components.
- ✓ Equivalent stress and strain.
- ✓ Safety factor by equivalent stresses.



Fatigue Analysis

Calculation of structures subjected to cyclic loads



Main result of fatigue analysis:

 Safety factors by equivalent/principal stresses and stress intensity

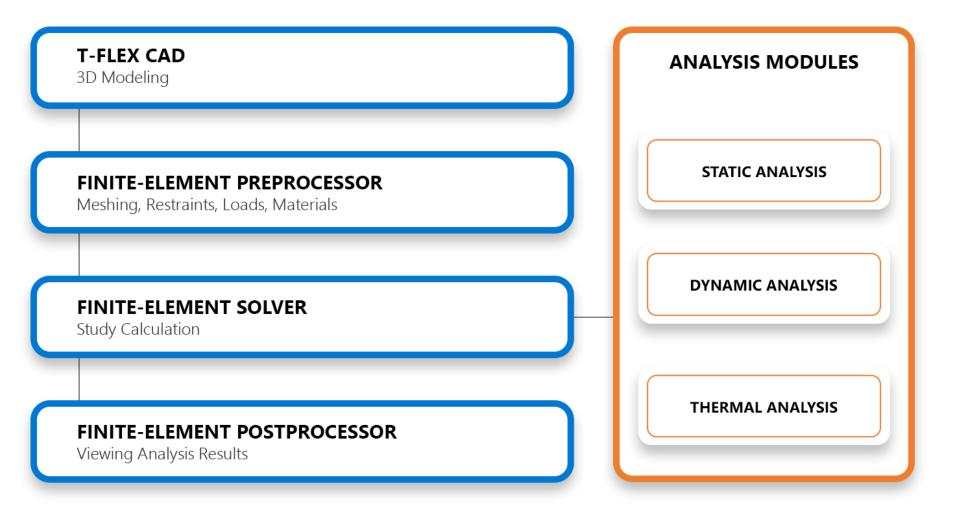
✓ Durability

✓ Cumulative damage factor

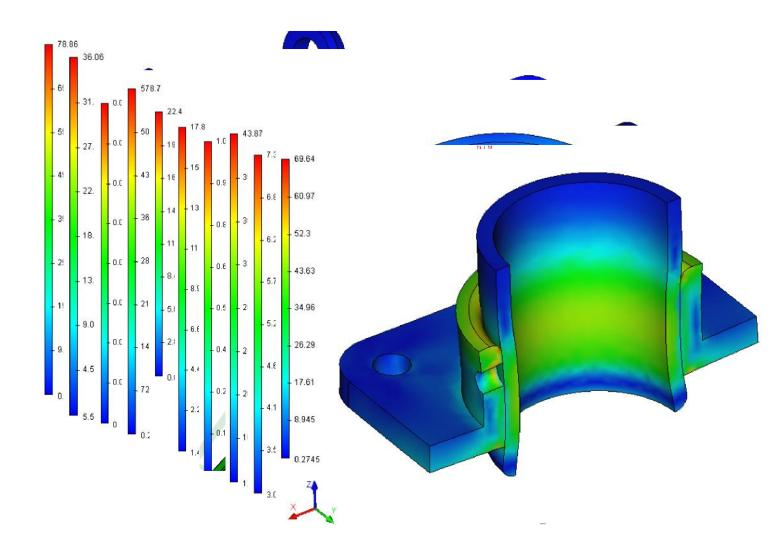
✓ Biaxially



FEA Workflow



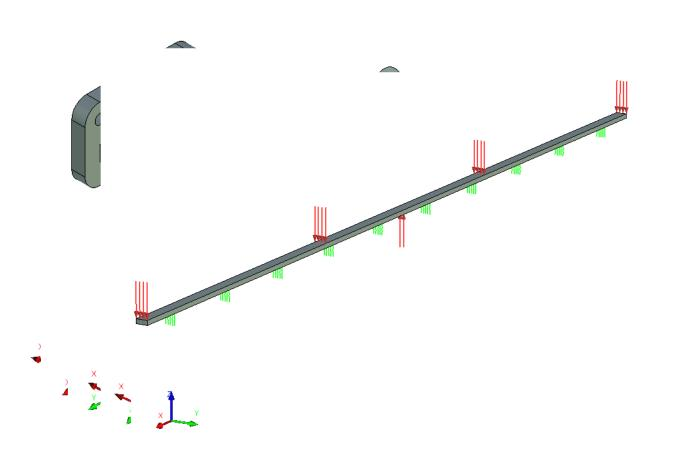




Loads Type:

- ✓ Force
- ✓ Torque
- ✓ Cylindrical Load
- ✓ Pressure
- ✓ Hydrostatic Pressure
- ✓ Acceleration
- ✓ Additional Mass
- ✓ Rotation
- ✓ Oscillator



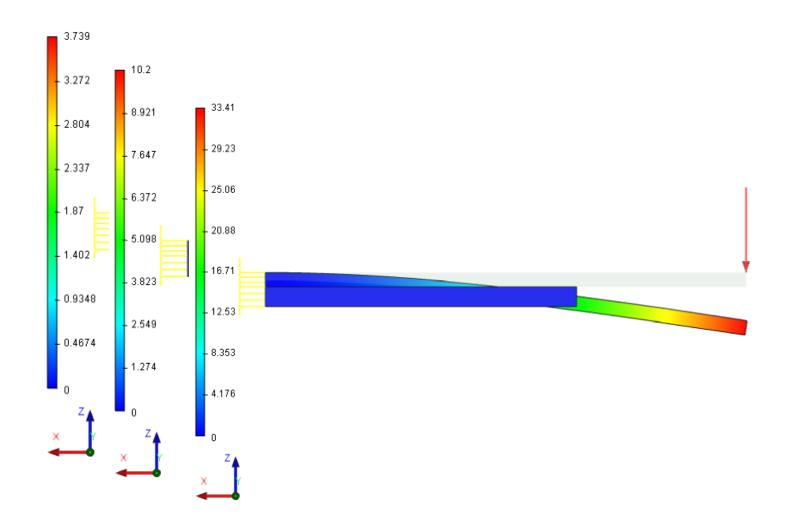


Mechanical Restraints:

✓ Full Restraint

- ✓ Partial Restraint (Orthogonal CS)
- ✓ Partial Restraint (Cylindrical CS)
- ✓ Partial Restraint Spherical CS)
- ✓ Rigid Wall

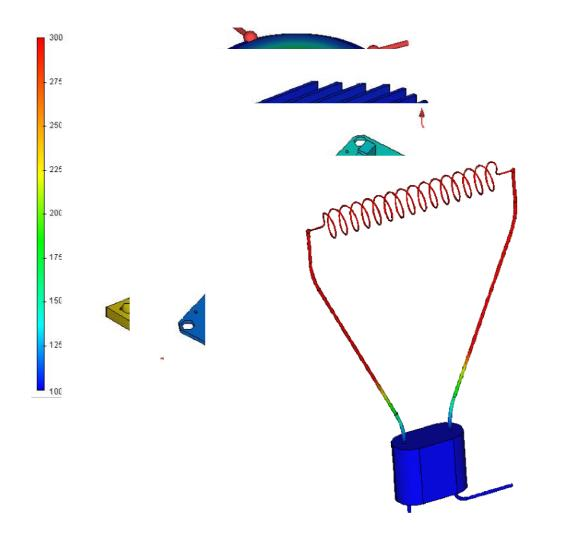




Mechanical Contacts:

- ✓ Contact: Rigid
- ✓ Contact: Tangency
- ✓ Contact: No Contact






Thermal Loads:

- Constant Temperature
 Initial Temperature
 Convection
 Heat Flow
 Heat Power
- ✓ Radiation
- ✓ Thermal Contact

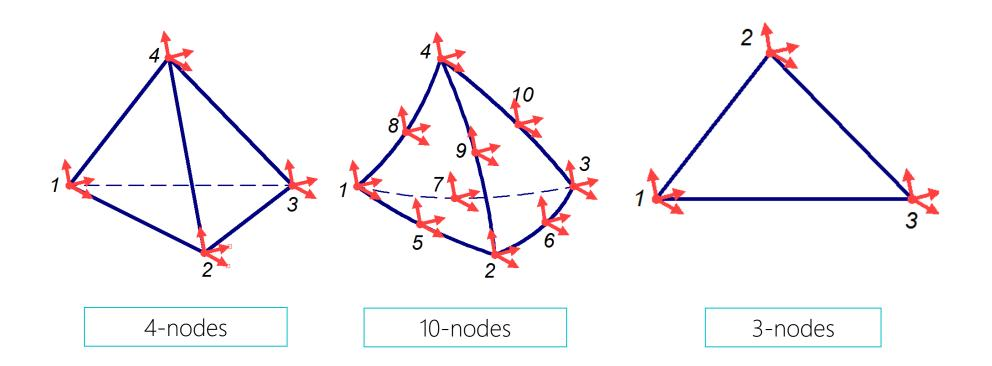






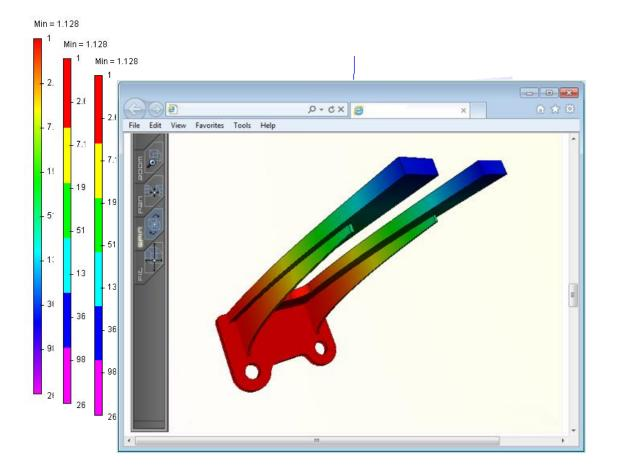
Volume Element Type

Surface Element Type





Postprocessor



Postprocessor main features:

- ✓ Getting color plots of results
- ✓ Getting numeric values in the model points
- ✓ Setting sensors, plotting graphs
- ✓ Displaying cross sections
- ✓ Generating reports that can be sent to customers or used to compare several analysis scenarios



System Requirements



Minimum:

Microsoft® Windows® 7 64-bit (Service Pack 1) Intel or AMD processor with SSE2 support, 2 GB memory, 3 GB hard disk space.

Recommended:

Windows® 8.1 64-bit, 10 64-bit Core i7 processor or equivalent SSD Disk 32 GB RAM or more High-performance NVIDIA or AMD video card with at least 1GB that supports OpenGL 4.2 or higher.



T.FLEX PLM



For more information about T-FLEX CAD and other Top Systems' products you may contact directly our company or any regional representative www.tflex.com | tflex@topsystems.ru

CONTACT US



